

Effect of compost amendment on arbuscular mycorrhiza in relation to bioavailability of heavy metals in contaminated soils

DANIELA KUBNA¹, JAKUB ELBL¹, LUKAS PLOSEK¹, FLORIEN NSANGANWIMANA² ¹Department of agrochemistry, soil science, microbiology and plant nutrition Mendel University in Brno Zemedelska 1, 613 00 Brno CZECH REPUBLIC ²Laboratory of Soils and Environment ISA Lille 48 boulevard Vauban, 59046 Lille Cedex FRANCE

xkubna@node.mendelu.cz

Abstract: Concentration of heavy metals in environment has been significantly affected by human since last century. This work presents the analysis of the influence of compost amendment on arbuscular mycorrhiza and accumulation of heavy metals in *Lactuca sativa* grown in contaminated soils. To demonstrate the effect of compost the pot experiment was performed. Eight variants of soils with different concentrations of pollutants with and without compost amendment were prepared. Contaminated soils we used in our experiment come from the Nord France region Noyelles – Godault. Main pollutants were Pb, Cd and Zn. The highest decrease of heavy metals content in plants was observed by the simultaneous applications of compost to contaminated soils, from 10% to 50% in comparison with the variants without compost amendment. Moreover, we found highest level of root colonization by arbuscular mycorrhiza in compost amended variants where lowest content of heavy metals in plant tissues was observed. But these results are not significant. Based on these results, we conclude that application of organic waste compost has positive effect on immobilization of heavy metals in contaminated soils and also enhances arbuscular mycorrhiza colonization.

Key - Words: heavy metal mobility, contamination, remediation, arbuscular mycorrhiza

Introduction

Concentration of heavy metals (HM) in environment has been significantly affected by human since last century. Contamination caused by metals is mainly associated with industrial activities, mining. chemical application such as pesticides and waste Soil production [1]. pollution results dominantly from emission of fumes and smoke, which is followed by dry or wet deposition. Heavy metals remain in soil and may retard growth of plants or of soil microorganisms, may be transferred into the plant tissue and via food chain may endanger the human health [2]. In addition, many metalpolluted soils are also characterized by negative properties such as poor nutrient availability, a lack of soil structure, low organic matter (OM) content, high salinity and/or acid pH [3]. Edible plants grown in contaminated soils may accumulate elevated levels of metals that may, when consumed, increase exposures to humans. For example, crops like lettuce, spinach, carrot, radish, and zucchini have been shown to accumulate increased levels of potentially toxic metals such as Mn, Pb, Fe, Zn, Cu, etc. [4, 5]. Lettuce (Lactuca sativa L.) accumulates metals at relatively high internal contents because of the efficient root uptake and subsequent translocation to the shoots [6]. Lettuce is also considered a good indicator species for derivation of critical soil Cd concentrations, which generally are used in a first-tier risk assessment [7].

A conventional method of treatment of contaminated soil suffers from recognizable drawbacks and may involve some level of risk. Bioremediation is a natural process which relies on bacteria, fungi, and higher plants to

and alter contaminants environmental conditions as these organisms carry out their normal life functions and can be enhanced by adding organic amendments to soils [8]. The addition of organic amendments, such as agroindustrial wastes and composts (C_p) from different origins to contaminated soils can act on a great variety of processes, leading to in physico-chemical improvements soil properties and fertility status and even altering the heavy metal distribution in the soil [9]. Thus, high-quality C_p, rich in biologically stable and humified organic matter, nonphytotoxic and showing low concentrations of heavy metals, should be used in reclamation of polluted soil and help to reduce the mobility, the (phyto) availability and toxicity of pollutants and, at the same time, increase soil fertility in order to improve plant development [10]. Mechanisms for enhanced bioremediation of heavy metal(loid)s by organic amendments immobilization. reduction include: and rhizosphere modification. Addition of organic amendments (especially humified) to soils increases the immobilization of metal(loid)s through adsorption reactions. The organic amendment-induced retention of metal(loid)s is attributed to an increase in surface charge and the presence of metal(loid) binding compounds [11, 12].

Mycorrhizal fungi in a metal-polluted soil are the ones which provide a direct link between the soil and roots by interacting with their host plants to form a symbiotic relationship in the contaminated land [13]. Mycorrhizal fungi are commonly found in the soils of most ecosystems. Mycorrhiza can enhance the transfer of scarce nutrient elements to a plant, and facilitate the toxic metal uptake by its host. There is evidence that arbuscular mycorrhiza (AM) fungi can play a role in increasing the tolerance of some plants to toxic metal contamination by developing the metal tolerance of the fungi themselves and binding the metals to polyphosphates within the fungal hyphae implicated [14,15]. The establishment of the mycorrhizal network offers a number of basic advantages to the host plant for the acquisition of mineral nutrients: i) fungal hyphae extend beyond the area of nutrient depletion surrounding the plant's roots; ii) fungal hyphae greatly increase the surface area available for the absorption of nutrients; iii) the hyphae are able to spread



into soil pores that are too small for plant roots to enter [15].

According to evidence of C_p ability to enhance heavy metal (HM) immobilization [16, 17, 18] and knowledge of AM function, in this study we want to compare the influence of C_p as AM enhancer with effect of C_p addition on accumulation of HM in *Lactuca sativa*.

Material and Methods

Characterization of samples origin and experimental design

Contaminated soils we used in our experiment come from the Nord France region Noyelles – Godault where a lead smelter called Metaleurop has been under activity for more than one hundred years. Main soil pollutants were Pb, Cd and Zn.

Samples are top soils taken at 0-25 cm deep from different distance of smelter. For each soil many point samplings were realized to cover the entire plot and to constitute large amounts (more than 50 kg). There were formed three soil samples with different level of Pb contamination: M200 (200 ppm), M500 (500 ppm), M700 (800 ppm). At laboratory, samples were air-dried, and then sieved to pass through a 10 mm mesh. Prior to use, they were stored in plastic container in a dry (not humid) chamber. From these representative samples, subsamples were prepared according to the CSN ISO 11464 standard.

Our hypotheses were tested by pot experiment (tab 1) which was carried out in grow box for 48 d in determined conditions. Day mode was set to 12 h with light intensity of 350 µmol/m·s. Day temperature was 20°C and humidity was 67%, night temperature was 18°C and humidity was 71%. Each type of soil was placed into pot in three repetitions without C_p amendment and in three repetitions with C_p amendment. Also control (non-contaminated) sample variants were set. C_p was obtained from the Central Composting Plant in Brno which is registered for agriculture use in the Czech Republic. The C_p amendment represented dose of 50 t/ha. The indicator plant lettuce was seeded next. During cultivation the pots were watered three times a week with 60 ml of demineralised water. After 48 d the pots were emptied and biomass of roots and leaves and soil were stored separately.



Tab	1 Pot ext	periment	variants
1 a.U.	TIULUA	Johnnent	variants

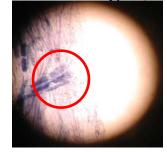
Soil sample	characteristic	repetitions	Amount of substrate in pot (soil + compost)
M2007	non-contaminated, control sample	3x	900 g
M2007 + K	M2007 with compost amendment (50 t/ha)	3x	863.7 + 36.3 g
M200	soil contaminated with approx. 200 ppm Pb	3x	900g
M200 + K	M200 plus compost amendment (50 t/ha)	3x	863.7 + 36.3 g
M500	soil contaminated with approx. 500 ppm Pb	3x	900g
M500 + K	M500 plus compost amendment (50 t/ha)	3x	863.7 + 36.3 g
M700	soil contaminated with approx. 800 ppm Pb	3x	1000g
M700 + K	M700 plus compost amendment (50 t/ha)	3x	963.7 + 36.3 g

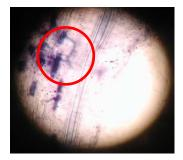
Mycorrhizal colonization of roots

The percentage of mycorrhizal colonisation was determined in root samples, which were taken from root system of *Lactuca sativa* (from each experimental container). Root samples (3 g fresh weight) were washed in tap water and before processing stored in FAA solution (50% ethanol, acetic acid, formaldehyde). Fixed root samples were washed; cleared and stained according Koske & Gemma [19]. Stained roots were cut into 1.5 cm segments, mounted on microscope slides in glycerol gelatin and evaluate microscopically (200x MA) by Giovanetti & Mosse [20].

Fig. 1 Mycorrhizal characters (vesicle – arbuscula – hyphae)







Heavy metal concentrations in plant tissues

In the laboratory, aboveground parts of lettuce were washed in three successive baths of osmotic water. Excess water on these plant organs was blotted by a clean paper towel before cutting them into small pieces. The belowground organs were washed thoroughly with tap water to remove the soil particles.

Rhizomes were separated from roots with scissors. Both organs were rinsed in three successive RO water baths, and then cut into small pieces. All samples were oven-dried at 40 °C, and then ground and sieved to 250 μ m using a knife mill (GM200) for leaves and roots, and an ultracentrifuge mill (ZM200) for stems and rhizomes. Sample digestion was realized by adding 5 ml of 70% HNO₃ (Baker Analyzed Reagent) in a tube (50 ml Digestion Cup) containing 300 mg of plant powder. The tube was covered with a watch glass and heated at 80 °C on the hot block (HOT BLOCK Environmental Express) for 1 hour

under the hood box. After cooling, 5 ml of 30% H₂O₂ (Baker Analyzed Reagent) were added to the digest, and the mixture was again heated at 80 °C for 3 hours. After cooling, the volume was adjusted to 25 ml with doubledistilled water and filtered (0.45 µm acetate membrane filters, Minisart). Filtrates were stored at 4 °C before Cd, Pb, and Zn determination by atomic absorption spectrophotometry (AA-6800, Shimadzu). Quality control for chemical extraction and digestion was performed by including blanks, certified (INCT-PVTL-6) internal and reference materials. The mean recovery rates in the reference material are 97.0 % (Cd), 107.3 % (Pb), and 104.9 % (Zn). The residual moisture of the dried plant samples was measured by weighing a sample (≤ 10 g) before and after passage in an oven at 105 °C (ISO 11465) and was used to apply the moisture correction factor so as to express results on dry weight (DW) basis.

Statistical analysis

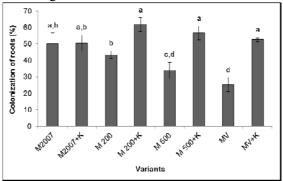
Potential differences in values of mycorrhizal colonization and content of heavy metals in plant biomass (plant biomass) were identified by ANOVA in combination with Tukey's test (P<0.05). Regression was used for testing relationship between the level of mycorrhizal infection and content of heavy metals in plant biomass.

Results and Discussion

Mycorrhizal colonization of roots

Arbuscular mycorrhiza symbiosis is important mutualistic association that is formed between plant roots and soil fungi. It can be found in majority of crops. Mycorrhizal fungi are able to improve plant nutrition and growth, as well as their resistance to biotic and abiotic stress factors [21].

Fig. 2 Colonization of *Lactuca sativa* roots by AM fungi in soil



AM was observed in all variants and repetitions. The colonization varied within limits 25 - 62 %. The highest value was



detected in M200+K variant, the lowest was detected in M700 in comparison with other variants. Figure 2 shows significant differences between equally contaminated variants with and without C_p amendment excluding control variant M2007. There is also shown increasing level of AM colonization in relation with increasing HM concentration. C_p amendment significantly enhanced AM colonization of lettuce roots, what is confirmed by results in Alguacil et al. [21].

Heavy metal concentration in plant tissues

The soil immediately surrounding plant roots (rhizosphere) is a modified microbiologial and chemical environment due to plant - soil microbe interactions. The changes in soil chemistry due to soil amendment and plant therefore growth can influence the transformation, mobility and bioavailability of metals [8]. Results in Tab. 2 present lower HM uptake in C_p amended variants. The significant differences are observed between all of amended and non-amended variants for Cd as we expected due to [16, 17, 18]. There are also significant differences between variously contaminated variants and control for Cd. The same differences are observed in variants with high Pb contamination, but these are not significant excluding M700 variant. The different results were found for Zn, where C_n amendment enhanced Zn uptake, especially in highly contaminated variants M500 and M700. Zinc is essential element for plants. It is usually found in higher concentrations.

Tab. 2 Heavy metal concentrations in plant tissues, different small letters indicate a significant differences in concentration of individual heavy metals (Cd; Pb and Zn) at level 0.05 (ANOVA; $P \le 0.05$; post-hoc Tukey's test) between individual variants of experiment

P<0.05, post-noc Tukey's test) between individual variants of experiment.						
Soil sample	Cd (mg/kg)	±SE	Pb (mg/kg)	±SE	Zn (mg/kg)	±SE
M2007	2.90 ^a	0.10	5.85 ^a	1.28	82.89 ^a	4.75
M2007 + K	0.76 ^b	0.09	5.22 ^a	0.63	65.13 ^b	2.99
M200	10.63 ^b	1.07	7.02 ^a	0.83	76.96 ^a	7.85
M200 + K	6.18 ^c	1.54	7.50 ^a	0.93	85.31 ^a	7.68
M500	8.96 ^d	0.54	14.32 ^b	1.91	130.66 ^c	13.32
M500 + K	6.94 ^c	0.83	12.88 ^b	1.91	107.28 ^d	9.28
M700	18.54 ^e	0.501	17.79 ^c	1.23	93.99 ^a	5.05
M700 + K	15.94 ^f	0.61	14.28 ^b	0.54	115.74 ^d	3.72



The relationship between concentration of heavy metal in plant tissues and colonization of roots by AM

The correlation between HM concentration and AM colonization for Pb and Cd was found. As the bold statistical parameters shows in tables 3 and 4, concentration of HM in plant decreased with increasing degree of AM. Reduced HM uptake, especially at higher soil metal contents, indicates a changed metal tolerance strategy in colonized plants similarly to results of Vogel-Mikuš et al. [22]. Significant correlation for Zn was not found.

Tab. 3 Regression analysis of the relationship between the level of colonization of roots by AM and concentration of cadmium in plant tissues

Parameter	Value
Multiple regression	0.46932
R-squared value	0.22026
Statistical power	6.21467
Probability	0.02068
Standard error	5.35133

Tab. 4 Regression analysis of the relationship between the level of colonization of roots by AM and concentration of lead in plant tissues

Parameter	Value
Multiple regression	0.50746
R-squared value	0.25751
Statistical power	7.63010
Probability	0.01137
Standard error	4,31191

Tab. 5 Regression analysis of the relationship between the level of colonization of roots by AM and concentration of zinc in plant tissues

Parameter	Value
Multiple regression	0.18086
R-squared value	0.03271
Statistical power	0.74397
Probability	0.39770
Standard error	23.59601

Comment for Table 3 - 5: The significant correlation between AM and concentration of heavy metals are shown in bold. The relationship between colonization of roots by AM and concentration of

individual heavy metals was always compared for one variants of experiment.

Conclusion

Nowadays trends of bioremediation are heading to using compost as reclamation substrate on heavy metal contaminated areas. The aim of this experiment was evaluation of correlation of two aspect caused by compost adding. We conclude that compost amendment definitely enhances AM colonization of Lactuca sativa roots even in highly contaminated soil. One of the characters of this symbiosis is adapting strategy in stressful environment to protect the host plant. This strategy was confirmed for lead and cadmium, where the significant correlation between AM colonization and reduced HM uptake was observed. There appeared different behaviour of zinc, which was not evidential. The reason of different zinc behaviour could be higher affinity to forming chelates with organic compounds, which are readily available for plant. We find compost suitable as bioremediation tool, but at first the pollutant type, level of contamination and the target plant must be considered.

Acknowledgement

This study was supported by the IGA – Internal Grant Agency Faculty of Agronomy MENDELU No. IP 19/2014. And this work was supported by the National Agency for Agricultural research (NAZV), project: The possibilities for retention of reactive nitrogen from agriculture in the most vulnerable infiltration area of water resources, registration No. QJ 122007. A part of laboratory tests were carried out at the ISA Group, Lille, France.

References:

- [1] He ZL, Yang XE, Stoffella PJ, Trace elements in agroecosystems and impacts on the environment, *J. Trace Elem. Med. Biol.*, Vol.19, 2005, pp. 125-140.
- [2] Kleckerova A, Docekalova H, Dandelion Plants as a Biomonitor of Urban Area Contamination by Heavy Metals, *Int. J. Environ.*, Vol.8, 2013, pp. 157-164.
- [3] Adriano DC, Trace Elements in Terrestrial Environments: Biogeochemistry, Bioavailability and Risk of Metals (2nd ed.), Springer, 2001.



- [4] Ferri R, Donna F, Smith DR, Guazzetti S, Zacco A, Rizzo L, Bontempi E, Zimmerman NJ, Lucchini RJ, Heavy metals in soil and salad in proximity of historical ferroalloy emission, *Journal of environmental protection*, Vol.3, 2012, pp. 374-385.
- [5] Hooda PS, Plant Availability of Heavy Metals in Soils Previously Amended with Heavy Applications of Sewage Sludge, *Journal of the Science of Food Agriculture*, Vol.73, 1997, pp. 446-454.
- [6] Peijnenburg W, Baerselman R, de Groot A, et al., Quantification of metal bioavailability for lettuce (*Lactuca sativa* L.) in field soils, *Arch Environ Contam Toxicol*, Vol.39, 2004, pp.420–430.
- [7] Swartjes FA, Introduction to contaminated site management. Dealing with contaminated sites. From theory towards practical application, *Springer Science* + *Business Media BV*, Vol.1, 2011, pp. 3-89.
- [8] Park JH, Lamb D, Role of organic amendments on enhanced bioremediation of heavy metal(loid) contaminated soils, *Journal of Hazardous Materials*, Vol.185, 2011, pp. 549-574.
- [9] Bernal MP, Clemente R, Walker D J, *The* role of organic amendments in the bioremediation of heavy metal-polluted soils, pp. 1-57, In: Gore W, Environmental Research at the Leading Edge. Nova Science Publishers Inc., 2007.
- [10] Kidd P, Barcelo J, Bernal MP, NavariIzzo F, Poschenrieder C, Shilev S, Clemente R, Monterroso C, Trace element behaviour at the root-soil interface: Implications in phytoremediation, *Environmental and Experimental Botany*, Vol.67, 2009, pp. 243-259.
- [11] Clark GJ, Dodgshun N, Sale PWG, Tang C, Changes in chemical and biological properties of a sodic clay subsoil with addition of organic amendments, *Soil Biol. Biochem.*, Vol.39, 2007, pp. 2806–2817.
- [12] Gondar D, Bernal MP, Copper binding by olive mill solid waste and its organic matter fractions, *Geoderma*, Vol.149, 2009, pp. 272–279.
- [13] Leung HM, Ye ZH, Wong MH, Survival strategies of plants associated with arbuscular mycorrhizal fungi on toxic mine tailings, *Chemosphere*, Vol.66, 2007, pp. 905–915.

- [14] Barea JM, Pozo MJ, Azcón R, Azcón-Aguilor C, Microbial co-operation in the rhizosphere, *J. Exp. Bot.*, 2005, pp.1761-1778.
- [15] Morgan JAW, Bending GD, White PJ, Biological cost and benefits to plantmicrobe interactions in then rhizosphere, J. *Exp. Bot.*, Vol. 56, 2005, pp. 1729–1739.
- [16] Farrell M, Perkins WT, Hobbs PJ, Griffith GW, Jones DL, Migration of heavy metals in soil as influenced by compost amendments, *Environ. Pollut.*, Vol.158, 2010, pp. 55–64.
- [17] Liu L, Chen H, Cai P, Liang W, Huang Q, Immobilization and phytotoxicity of Cd in contaminated soil amended with chicken manure compost, *J. Hazard. Mater*, Vol.163, 2009, pp. 563–567.
- [18] Herwijnen R, Hutchings TR, Al-Tabbaa A, Moffat AJ, Johns ML, Ouki SK, Remediation of metal contaminated soil with mineral-amended composts, *Environ*. *Pollut*., Vol.150, 2007, pp. 347–354.
- [19] Koske RE, Gemma JN, A modified procedure for staining roots to detect VA mycorrhizas, *Mycological Research*, Vol.92, 1989, pp. 486 – 505.
- [20] Giovanetti M, Mosse B, An evaluation techniques for measuring vesiculararbuscular mycorrhizal infection in roots, *New Phytologist*, Vol.84, 1980, pp. 489-500.
- [21] Alguacil MM., Torrecillas E, Caravaca F, Fernandez DA, Azcon R, Roldan A, The application of an organic amendment modifies the arbuscular mycorrhizal fungal communities colonizing native seedlings grown in a heavy – metal – polluted soil, *Soil Biology & Biochemistry*, Vol.43, pp. 1498 - 1508
- [22] Vogel-Mikuš K, Pongrac P, Kump P et al., Colonisation of a Zn, Cd and Pb hyperaccumulator Thlaspi praecox Wulfen with indigenous arbuscular mycorrhizal fungal mixture induces changes in heavy metal and nutrient uptake, *Env. Pol.*, Vol.139, 2006, pp. 362-371.